

## **Electrical Specifications**

Voltage: Duty Cycle: 24 VDC Continuous

Resistance: 165 ohms ± 10% (@ 20c)

Amps @ rated Volts: 0.21 Watts @ rated Volts: 5.0

Holding: 33 lbs (1/4" Thick 1215 CRS @ 20c)

Operating Temp: -40c to 60c (range)

## **Additional Components**

91-765-1 (#8-32 x .83" standoff) 328-SC-104 Screw:

Spring:

WRITTEN PERMISSION OF APW COMPANY IS PROHIBITED.

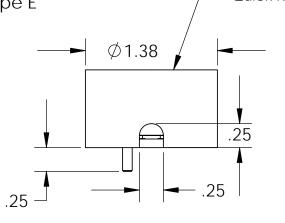
5

Spiral Pin: N/A Potting: N/A

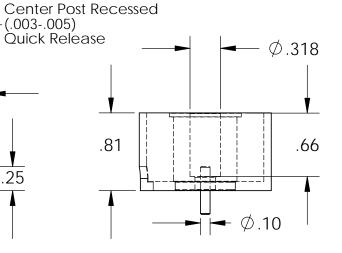
Housing - Zinc or Electroless Nickel Plating Finish:

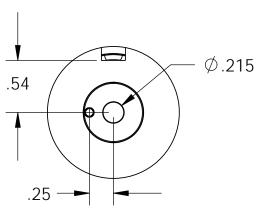
NEXT ASSY

(0.0002 - 0.0003")



(.003 - .005)





	Г	[		UNLESS OTHERWISE SPECIFIED:	1	NAME	DATE	
				TOLERANCES: FRACTIONAL±.015 ANGULAR: MACH±2 BEND±2 TWO PLACE DECIMAL ±.005	DRAWN	K.H.	07.20.11	L
		<u> </u>			CHECKED	J.K.	07.20.11	TI
	<u> </u>		ENG APPR.		J.K.	07.20.11		
	[		MFG APPR.		J.K.	07.20.11		
		[		INTERPRET GEOMETRIC	Q.A.			
	PROPRIETARY AND CONFIDENTIAL	1 '		TOLERANCING PER: ANSI	COMMENTS:			1
DRAV	THE INFORMATION CONTAINED IN THIS DRAWING IS THE SOLE PROPERTY OF APW COMPANY. ANY REPRODUCTION			MATERIAL			ļ	S
	IN PART OR AS A WHOLE WITHOUT THE	NEVT ACCV	LICED ON	FINISH	1			14

USED ON

APPLICATION

## APW COMPANY INC.

TITLE:

P/N: EM137-24-121-B

SIZE	DWG.	NO. 5655		REV
SCALE: 1:1		WEIGHT:	SHEE	T 1 OF 1

1

3 2

DO NOT SCALE DRAWING