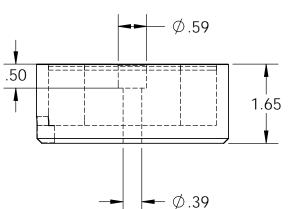
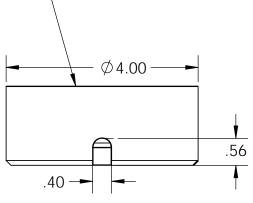


Center Post Recessed (.003 - .005)Quick Release





Electrical Specifications

Voltage: Duty Cycle: 6 VDC Continuous

Resistance: 2.1 ohms ± 10% (@ 20c)

Amps @ rated Volts: 3.33 Watts @ rated Volts: 20.0

Holding: 480 lbs (1/4" Thick 1215 CRS @ 20c)

Operating Temp: -40c to 60c (range)

Additional Components

3/8-16 x 1 3/4" Long (Hex Socket Head Cap) w/Nylok Screw:

Spring: N/A Spiral Pin: N/A

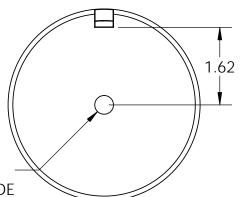
Potting: United Resin Corp. (El-cast Black)

Housing - Zinc or Electroless Nickel Plating Finish:

(0.0002-0.0003")

Ø .39 THRU ALL **□** Ø .59 **▼** .50

 $/ \phi$.65 X 90°, NEAR SIDE



				UNLESS OTHERWISE SPECIFIED:		NAME	DATE		۸ D\/	W COMPANY		V
				DIMENSIONS ARE IN INCHES	DRAWN	K.H.	06.17.11		\\\\\\\\\\\\\\\\\\\\\\\\\\\\\\\\\\\\\\	I		
				ANGULAR: MACH± 2 BEND ± 2 TWO PLACE DECIMAL ± .005	CHECKED	J.K.	06.17.11	TITLE:				
					ENG APPR.	J.K.	06.17.11		P/N: EM400-6-1			
					MFG APPR.	J.K.	06.17.11		P/N	N: EIVI400-6)- I I∠	
				INTERPRET GEOMETRIC	Q.A.							
	PROPRIETARY AND CONFIDENTIAL HE INFORMATION CONTAINED IN THIS PRAWING IS THE SOLE PROPERTY OF APW COMPANY. ANY REPRODUCTION N PART OR AS A WHOLE WITHOUT THE VIRITIEN PERMISSION OF APW COMPANY IS PROHIBITED.			TOLERANCING PER: ANSI	COMMENTS:							
				MATERIAL				SIZE	DWG. N	VO.		REV
				- FINITE I	1			Λ		5559		
WRIT		NEXT ASSY	USED ON	FINISH				A		0009		
APV		APPLICATION		DO NOT SCALE DRAWING				SCAL	E: 1:2 W	VEIGHT:	SHEE	Γ 1 OF 1

5

3