

Electrical Specifications

Voltage: Duty Cycle: 115 VAC Continuous

Resistance: 2400 ohms ± 10% (@ 20c)

Amps @ rated Volts: 0.04 Watts @ rated Volts: 5.0

33 lbs (1/4" Thick 1215 CRS @ 20c) -40c to 60c (range) Holding:

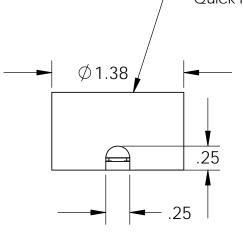
Operating Temp:

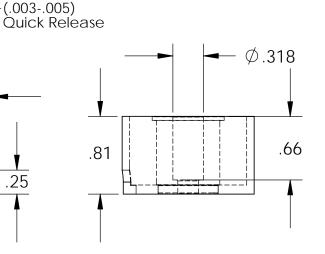
Additional Components

10-32 x 13/16" Long (Hex Socket Head Cap) w/Nylok Screw:

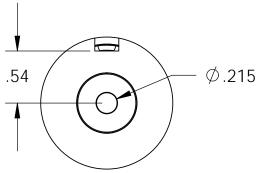
Spring: N/A Spiral Pin: N/A Potting: N/A

Housing - Zinc or Electroless Nickel Plating (0.0002-0.0003") Finish:





Center Post Recessed



				UNLESS OTHERWISE SPECIFIED:		NAME	DATE	٨٥		$\supset \Lambda NI \vee$		
				DIMENSIONS ARE IN INCHES	DRAWN	K.H.	07.20.11	Ar	APW COMPANY			
				TOLERANCES: FRACTIONAL ± .015	CHECKED	J.K.	07.20.11	TITLE:				
				ANGULAR: MACH±2 BEND ±2 TWO PLACE DECIMAL ±.005	ENG APPR.	J.K.	07.20.11	D /N	_ FN //107 //16	1	22	
				THREE PLACE DECIMAL ± .003	MFG APPR.	J.K.	07.20.11] P/N	: EM137-115	ac-ı	22	
	PROPRIETARY AND CONFIDENTIAL	_		INTERPRET GEOMETRIC	Q.A.							
	THE INFORMATION CONTAINED IN THIS DRAWING IS THE SOLE PROPERTY OF APW COMPANY. ANY REPRODUCTION IN PART OR AS A WHOLE WITHOUT THE WRITTEN PERMISSION OF			TOLERANCING PER: ANSI	COMMENTS:							
				MATERIAL				SIZE DWG	i. NO.		REV	
					1			^	5476			
		NEXT ASSY	USED ON	FINISH				A				
	APW COMPANY IS PROHIBITED.	APPLICATION		DO NOT SCALE DRAWING	1			SCALE: 1:1	WEIGHT:	SHEET	Г 1 OF 1	
	Δ								T T			