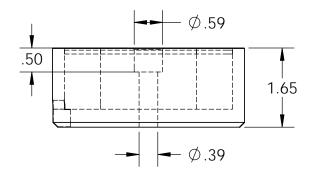
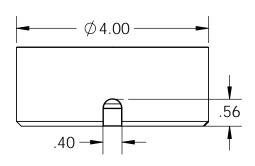


18" Long Leads 18 Ga. Type 1015 UL





Electrical Specifications

Voltage: Duty Cycle: Resistance: 12 VDC Continuous

7.8 ohms ± 10% (@ 20c)

Amps @ rated Volts: 1.67 Watts@rated Volts: 20.0

Holding: 640 lbs (1/4" Thick 1215 CRS @ 20c)

Operating Temp: -40c to 60c (range)

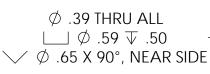
Additional Components

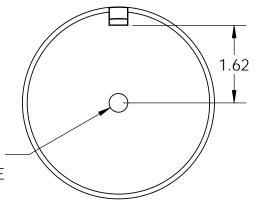
3/8-16 x 1 3/4" Long (Hex Socket Head Cap) w/Nylok Screw:

Spring: N/A Spiral Pin: N/A

Potting: United Resin Corp. (El-cast Black)

Housing - Zinc or Electroless Nickel Plating (0.0002-0.0003") Finish:





			UNLESS OTHERWISE SPECIFIED:		NAME	DATE	٨٦			
PROPRIETARY AND CONFIDENTIAL THE INFORMATION CONTAINED IN THIS DRAWING IS THE SOLE PROPERTY OF APW COMPANY. ANY REPRODUCTION IN PART OR AS A WHOLE WITHOUT THE WRITTEN PERMISSION OF			DIMENSIONS ARE IN INCHES	DRAWN	K.H.	06.17.11	APW COMPANY			Y
			TOLERANCES: FRACTIONAL± .015	CHECKED	J.K.	06.17.11	TITLE:			
			ANGULAR: MACH± 2 BEND ± 2 TWO PLACE DECIMAL ± .005	ENG APPR.	J.K.	06.17.11	6			
			THREE PLACE DECIMAL ± .003 INTERPRET GEOMETRIC	MFG APPR.	J.K.	06.17.11	P	/N: EM400-1	2-212	<u>/</u>
				Q.A.						
			TOLERANCING PER: ANSI	COMMENTS:						
			MATERIAL				SIZE DWG	6. NO.		REV
	NEXT ASSY	USED ON	FINISH				$ \mathbf{A} $	4839		
APW COMPANY IS PROHIBITED.	APPLICATION		DO NOT SCALE DRAWING				SCALE: 1:2	2 WEIGHT: SHEET 1 (Г 1 OF 1
5	4		3	2			1			