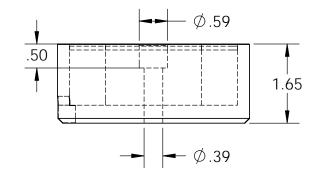
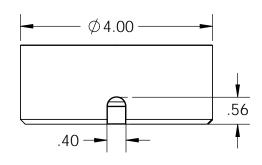


18" Long Leads 18 Ga. Type 1015 UL





Electrical Specifications

Voltage: Duty Cycle: Resistance: 24 VDC Continuous

30.5 ohms ± 10% (@ 20c)

Amps @ rated Volts: 0.83 Watts @ rated Volts: 20.0

Holding: 640 lbs (1/4" Thick 1215 CRS @ 20c)

Operating Temp: -40c to 60c (range)

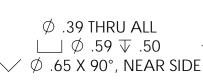
Additional Components

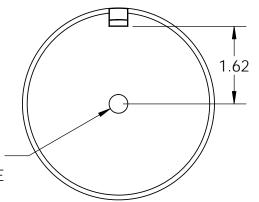
3/8-16 x 1 3/4" long (Hex Socket Head Cap) w/Nylok Screw:

Spring: N/A Spiral Pin: N/A

United Resin Corp. (El-cast Black) Potting:

Housing - Zinc or Electroless Nickel Plating (0.0002-0.0003") Finish:





			UNLESS OTHERWISE SPECIFIED:		NAME	DATE	\ \ \ \ \ \				
			DIMENSIONS ARE IN INCHES	DRAWN	K.H.	06.17.11	APW COMPANY			ľ	
			TOLERANCES: FRACTIONAL± .015	CHECKED	J.K.	06.17.11	TITLE:				
			ANGULAR: MACH±2 BEND ±2 TWO PLACE DECIMAL ± .005	ENG APPR.	J.K.	06.17.11	D,	D/NL		`	
			THREE PLACE DECIMAL ± .003	MFG APPR.	J.K.	06.17.11	P/	N: EM400-2	4-212		
			INTERPRET GEOMETRIC TOLERANCING PER: ANSI	Q.A.							
PROPRIETARY AND CONFIDENTIAL				COMMENTS:	OMMENTS:						
THE INFORMATION CONTAINED IN THIS DRAWING IS THE SOLE PROPERTY OF APW COMPANY. ANY REPRODUCTION IN PART OR AS A WHOLE WITHOUT THE WRITTEN PERMISSION OF APW COMPANY IS PROHIBITED.			MATERIAL				SIZE DWG	NO.		REV	
							Λ	4838			
	NEXT ASSY	USED ON	FINISH				A	4030			
	APPLICATION		DO NOT SCALE DRAWING				SCALE: 1:2	WEIGHT:	SHEET 1 OF 1		
			•				•	•	•		

3