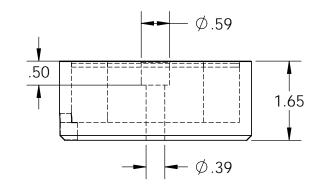
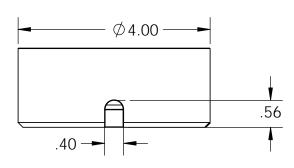


8" from coil to rectifier 11" after 18 Ga. Type 1015 UL





## **Electrical Specifications**

Voltage: Duty Cycle: 115 VAC Continuous

Resistance: 500 ohms ± 10% (@ 20c)

Amps @ rated Volts: 0.17 Watts @ rated Volts: 20.0

Holding: 640 lbs (1/4" Thick 1215 CRS @ 20c)

Operating Temp: -40c to 60c (range)

## **Additional Components**

3/8-16 x 1 3/4" Long (Hex Socket Head Cap) w/Nylok Screw:

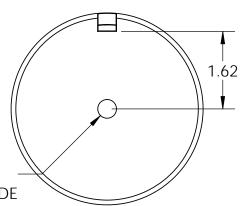
Spring: N/A Spiral Pin: N/A

Potting: United Resin Corp. (El-cast Black)

Housing - Zinc or Electroless Nickel Plating Finish:

(0.0002-0.0003")

Ø .39 THRU ALL **□** Ø .59 **▼** .50  $\emptyset$  .65 X 90°, NEAR SIDE



				UNLESS OTHERWISE SPECIFIED:		NAME DATE A D\A/							
	ļ			DIMENSIONS ARE IN INCHES	DRAWN	K.H.	06.17.11		APW COMPANY				
				ANCHIAD MACHE 2 DEND + 2	CHECKED	J.K.	06.17.11	TITLE:					
					ENG APPR.	J.K.	06.17.11		D /N I	110			
				THREE PLACE DECIMAL ± .003  INTERPRET GEOMETRIC	MFG APPR.	J.K.	06.17.11		P/N:	ac-2	<u>'</u> 12		
	PROPRIETARY AND CONFIDENTIAL THE INFORMATION CONTAINED IN THIS DRAWING IS THE SOLE PROPERTY OF APW COMPANY. ANY REPRODUCTION IN PART OR AS A WHOLE WITHOUT THE WRITTEN PERMISSION OF APW COMPANY IS PROHIBITED.				Q.A.								
		ľ		TOLERANCING PER: ANSI	COMMENTS:								
				MATERIAL				SIZE	DWG.	NO.		REV	
								ΙΛ.		4834			
		NEXT ASSY	USED ON	FINISH				A		4034			
		APPLICATION		DO NOT SCALE DRAWING				SCAI	E: 1:2	WEIGHT: SHEE		T 1 OF 1	

3 2